Showline

PHILIPS

SL WASH 180



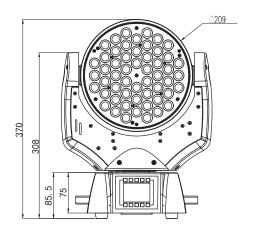
The Showline SL WASH 180 moving LED is part of a range of LED luminaires designed for the entertainment market providing rugged construction combined with high performance LED sources. Showline luminaires are designed to work together to match color, dimming and operation simplifying set up and allowing you to plan your production knowing you will get consistent light from every luminaire.

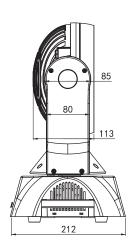
The Showline SL WASH 180 is a powerful moving LED wash luminaire available in a small and light weight configuration. This powerful RGBW luminaries deliver exceptional light output. The luminaire designed a wide range of beam angle projection from 12 - 45 degree, zoom control by DMX signal. The unique design of the SL WASH 180 offers the high speed Pan / Tilt movement with wide angle range of rotation. The SL WASH 180 includes standard mounting brackets for floor or pipe mount. Mounting brackets feature secure lock off and a tight profile to insure close placement to insure smooth beam spreads. Units are designed with cable management for clean cabling and easy set up.

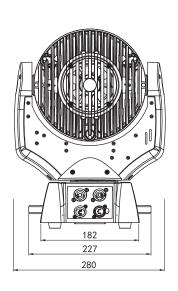
Features:

- Rugged Construction
- Philips LumiLeds RGBW LED's for exceptional output and color
- Built-in color presets, effects and chases
- HSIC (Hue Saturation Intensity Color temperature) operation mode
- 8 or 16-bit DMX-512A operation for smooth stepless fades
- On-board LCD Menu System for addressing and setup
- Remote configuration available via RDM
- PowerCon in and thru power connections
- 5-pin DMX-512A(RDM) in and thru connections

Drawing Diagram:







Showline



Technical Specifications:

Version: SL WASH 180 RGBW, IP20

Optics: 12 - 45 degree Zoom 54 high power LEDs

Controls: DMX-512A(RDM) Local LCD control Master/slave **Physical:** 90-240VAC, 180W 370mm × 280mm × 212mm, 8kg CE

Luminance: 3475 lumens CRI/CQS: >90 (RGBW)

Features:

Color Gel filter preset Chase - Strobe + Duration Effect Engine LED & Tungsten Curves selection Pan/Tilt shape Effect Engine

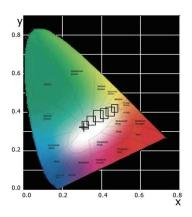
Modes: HSIC 8 bit RGBW 16 bit RGBW

Ordering Information:

SL 180 SL WASH 180 RGBW Moving LED

Harmonize Color Calibration Technology

At the heart of all Showline products is Philips Harmonize Calibration technology. Harmonize is a proprietary, advanced LED color matching system, consisting of 3 correction modules: RGB, RGBW and Cool White/Warm White. Every Showline fixture undergoes rigorous testing to provide you with consistent control of color and intensity as well as output of the highest quality.



Philips Group 2012. All rights reserved.

The Company reserves the right to make any variation in design or construction to the equipment described. E&OE. Philips Entertainment delivers fully integrated lighting solutions; from simple lamps to complete systems designed with the specific needs of the entertainment and specialized display lighting markets.

Philips Entertainment U.S. 10911 Petal Street Dallas,TX 75238 Tel:+1 214647 7880 Fax:+1 214647 8030 Philips Entertainment Lighting Asia Limited Unit C, 14/F, Roxy Industry Centre No. 41 - 49 Kwai Cheong Road Kwai Chung, N.T. Hong Kong Tel: +852 27969786

Fax: +852 27986546

Philips Entertainment Group Europe Rondweg Zuid 85 Winterswijk 7102 JD Netherlands

Tel: +31 543-542343 Fax: +31 53 4500425 Philips Entertainment New Zealand 19 - 21 Kawana Street, Northcote Auckland 0627, New Zealand Tel: +64 9481 0100 Fax: +64 9481 0101